



Just like the SM1, the SM2 is the perfect sensing solution when tight space is an issue. With its rugged compact design, handy mounting bracket and a 40-inch electrical cable for easy signal connection, the SM2 is the perfect solution for the OEM and single piece users alike.

At just a little over an inch across, this miniature stringpot offers full stroke measurement ranges from 2½ to 25 inches. A precision plastic hybrid 10K-ohm potentiometer delivers a voltage divider output signal that is linearly proportional to the travel of the spring-loaded measuring cable.

SM₂

Miniature String Pot • Voltage Divider

Linear Position to 25 inches (635 mm)

Fits In Tight Spaces • Handy Mounting Bracket

Polycarbonate Enclosure • Free Release Tolerant

In Stock for Quick Delivery!

Specifications

Available Stroke Ranges 2.5, 7.5, 12.5, 25 inches

Output Signal voltage divider (potentiometric)

Accuracy .25% to 1% FS. (see ordering info)

Repeatability .05% FS.

Resolution essentially infinite

Measuring Cable .014-inch dia. nylon-coated stainless steel

Maximum Acceleration15 g (retraction)Measuring Cable Tension5.1 oz. (1,4 N) ±30%

Sensor plastic-hybrid precision potentiometer

Input Resistance 10K ohms, ±10%

Power Rating, Watts 2.0 at 70°F derated to 0 at 250°F

Recommended Maximum

Input Voltage

30 V (AC/DC)

Output Signal Change Over

Full Stroke Range

94% ±4% of V(+in)

Cycle Life see ordering information

Electrical Connection 40 inch (1 m), 24 ga. shielded 3-conductor cable

Enclosure glass-filled polycarbonate

Environmental IP 50

Operating Temperature 0° to 160° F (-18° to 70° C)

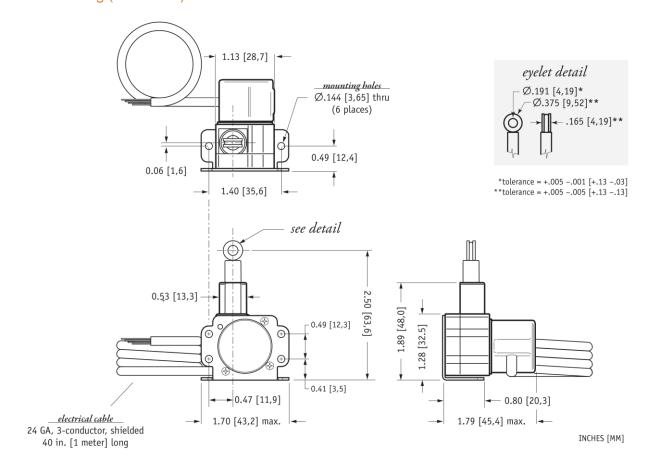
Weight (not including 3 oz (90 g)

bracket)

cable reel

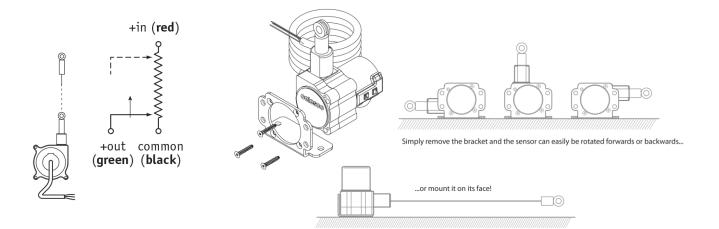
Output Signal V(+out) 10k \(\Omega \) common +out cable extension spring loaded

Outline Drawing (w/ bracket)



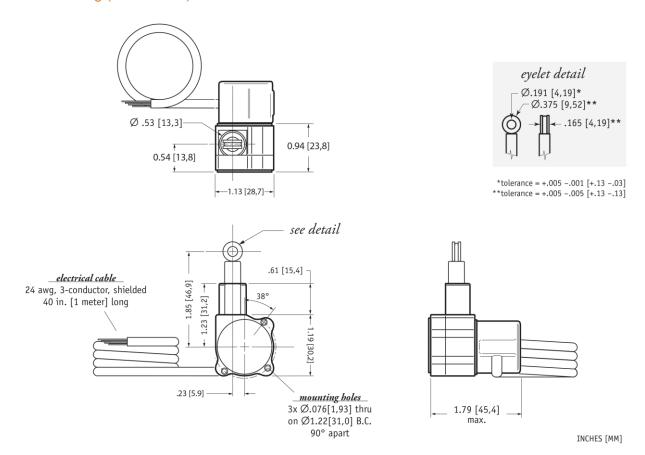
Electrical Connection

Mounting Options

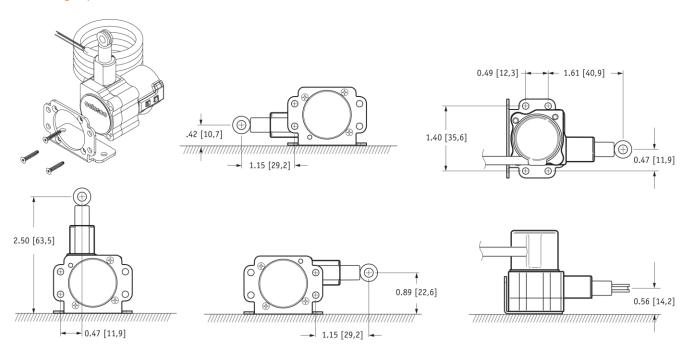


SENSOR SOLUTIONS /// SM2 12//2015 Page 2

Outline Drawing (w/o bracket)



Mounting Option Details



SENSOR SOLUTIONS /// SM2 12//2015 Page 3

Ordering Information



Order No.	full stroke range	accuracy (% of f.s.)	cycle life
SM2-2	2.5 in (64 mm)	1.00%	2.5M cycles
SM2-7	7.5 in (191 mm)	0.25%	500K cycles
SM2-12	12.5 in (318 mm)	0.25%	500K cycles
SM2-25	25 in (635 mm)	0.25%	250K cycles

ı

NORTH AMERICA

Measurement Specialties, Inc., a TE Connectivity company 20630 Plummer Street Chatsworth, CA 91311 Tel +1 800 423 5483 Tel +1 818 701 2750

Fax +1 818 701 2799 info@celesco.com

TE.com/sensorsolutions

Measurement Specialties, Inc., a TE Connectivity company.

Measurement Specialties, TE Connectivity, TE Connectivity (logo) and EVERY CONNECTION COUNTS are trademarks. All other logos, products and/or company names referred to herein might be trademarks of their respective owners.

The information given herein, including drawings, illustrations and schematics which are intended for illustration purposes only, is believed to be reliable. However, TE Connectivity makes no warranties as to its accuracy or completeness and disclaims any liability in connection with its use. TE Connectivity's obligations shall only be as set forth in TE Connectivity's Standard Terms and Conditions of Sale for this product and in no case will TE Connectivity be liable for any incidental, indirect or consequential damages arising out of the sale, resale, use or misuse of the product. Users of TE Connectivity products should make their own evaluation to determine the suitability of each such product for the specific application.

© 2015 TE Connectivity Ltd. family of companies All Rights Reserved.

SM2 12/01/2015

SENSOR SOLUTIONS /// SM2 12//2015 Page 4