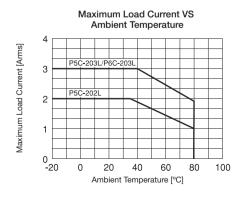
AC Solid State Relay P5/P6

Features

- · Resin casted molding type
- Available for PCB high-density packaging
- Max. load current at 2A, 3A
- Dielectric strength between input and output at 2,500V/1 min.

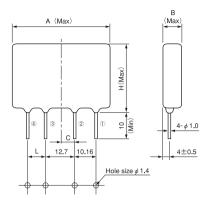
Type Information Basic model Standard load voltage Max. load current Input voltage range Zero-cross-circuit 2:100V, 200V P5: With between input C: Built-in 02:2A L:DC4 \sim 8V N : Not Built-in(*1) 03:3A M: DC 8 ~ 18V(*1) terminals 5.08mm P6: With between input H: DC18 ~ 28V(*1) terminals 7.62mm(*2) (*1) Manufactured to order (*2) P6□202 type is not available

Characteristics



- * Description in the catalogue is subject to change without notice. Please read the specifications thoroughly before using.
- * Please contact JEL SYSTEM for further information.

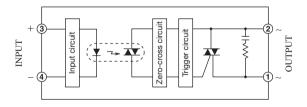
Dimensions (mm)



Dimensions For PCB Design

Model Size	Α	В	С	Н	L
P5C-202L	35	8	3.8	20	5.08
P5C-203L	41	10	4.7	26	5.08
P6C-203L	41	10	4.7	26	7.62

Equivalent Circuit



^{*} Description in the catalogue is subject to change without notice. Please read the specifications thoroughly before using.

^{*} Please contact JEL SYSTEM for further information.

■ Ratings (Ta = 25°C)

	Item	Symbols	P5C-202L	P5C-203L/P6C-203L	Units
Output	Rated Load Voltage	_	120、240		VACrms
	Maximum Load Current	Іомах	2	3	AACrms
	Maximum Load Voltage	Vomax	264		VACrms
	Peak Repetitive Off State Voltage	VDRM	600		V
	Peak 1 Cycle Surge Current	Isurge	30 (50Hz)	50 (50Hz)	А
	Frequency	f	50, 60		Hz
Input	Maximum Input Voltage	VIMAX	8		VDC
<u>=</u>	Input Impedance	Rın	270 ± 20 %		Ω
	Dielectric Strength	Viso	2,500/1 min. (Between input and output)		VACrms
General	Isolation Resistance	Riso	10 ^e and above DC500V(Between input and output)		Ω
	Operating Temperature Range	Topr	-20~+80		c
	Storage Temperature Range	Тѕтѕ	-30~+100		c

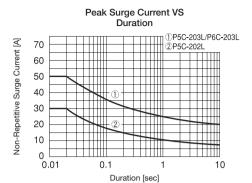
■ Electrical Characteristics

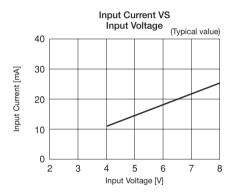
(Ta = 25°C)

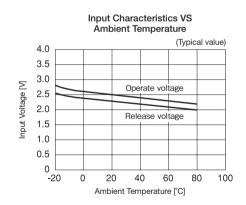
	Item	Symbols	P5C-202L	P5C-203L/P6C-203L	Units
Output	Load Voltage Range	Vo	35~264		VACrms
	Off State Leakage Current	ILEK	5 and below(V_0 = 200V)		mA _{ACrms}
	On State Voltage Drop	VSAT	1.5 and below		VACrms
	Minimum Load Current	Іомім	20		mA
Input	Input Voltage Range	Vı	4~8		VDC
	Operate Voltage	VP	4 and below		VDC
	Release Voltage	VD	land above		VDC
General	Operate Time	Ton	1/2 Cycle +1ms and below		
	Release Time	Toff	1/2 Cycle +1ms and below		
	Capacitance	Сю	15 and below		PF
	Zero Cross Turn On		Built In		
	Approved Standards		_		

^{*} Description in the catalogue is subject to change without notice. Please read the specifications thoroughly before using.

 $[\]ensuremath{\ensuremath{\%}}$ Please contact JEL SYSTEM for further information.







^{*} Description in the catalogue is subject to change without notice. Please read the specifications thoroughly before using.

^{*} Please contact JEL SYSTEM for further information.